# **VEHICLE IDENTIFICATION**

### **Model Identification**

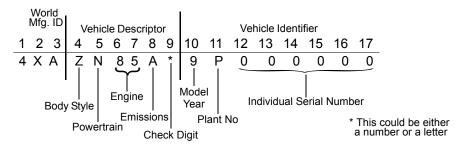
The machine model number must be used with any correspondence regarding warranty or service.

# Machine Model Number Identification A 0 9 Z N 8 5 A L Year Designation Basic Chassis Designation Emissions & Model Option Engine Designation

### **Engine Designation Number**

EH085OLE......Twin Cylinder, 4-Cycle SOHC, Liquid Cooled, Electric Start

### **Vehicle Identification Number (VIN)**

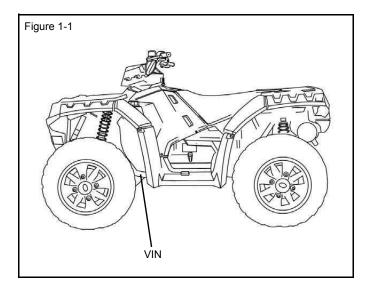


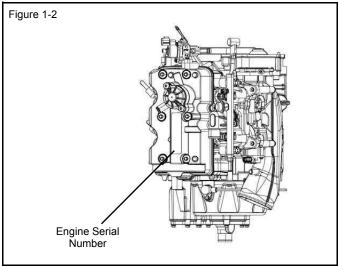
## **Vehicle and Engine Serial Number Locations**

Whenever corresponding about a Polaris ATV, be sure to refer to the vehicle identification number (VIN) and the engine serial number.

The VIN can be found stamped on the lower frame rail on the front LH side of the ATV (see Figure 1-1).

The engine serial number can be found on top of the engine located on the valve cover (see Figure 1-2).





1.2